

#### MAHARASHTRA STATE BOARD OF TECHNICAL EDUCATION, MUMBAI

#### TEACHING AND EXAMINATION SCHEME FOR POST S.S.C. DIPLOMA COURSES

COURSE NAME: MECHANICAL/CIVIL/CHEMICAL/COMPUTER/ELECTRONICS/ELECTRICAL ENGINEERING GROUPS

COURSE CODE: AE/CE/CH/CM/CO/CR/CS/CW/DE/EE/EP/IF/EJ/EN/ET/EV/EX/IC/IE/IS/ME/MU/PG/PT/PS/CD/CV/ED/EI/FE/IU/MH/MI/DC/TC/TX

DURATION OF COURSE: 6 SEMESTERS for AE/CE/CH/CM/CO/CR/CS/CW/DE/EE/EP/IF/EJ/EN/ET/EV/EX/IC/IE/IS/ME/MU/PG/PT/PS/DC/TC/TX (8 SEMESTERS for CD / CV / ED / EI / FE / IU / MH / MI)

WITH EFFECT FROM 2012 - 13

SEMESTER: FIRST

DURATION: 16 WEEKS

PATTERN: FULL TIME - SEMESTER SCHEME: G

SR.	SUBJECT TITLE		Abbre	SUB		ACHI CHEM					EXAMINA	TION	SCHEM	TE .				
NO	SUBJECT	TTLE	viation	CODE	ТН	TU	PR	PAPER	TH (1	)	PR (4	)	OR	(8)	TW	(9)	SW	
					111	10	rĸ	HRS	Max	Min	Max	Min	Max	Min	Max	Min	(17100)	
1	English		ENG	17101	03		02	03	100	40					25@	10		
2*	Basic Science	Physics	EPH	17102	02		02	02	50 100	40	25@ 50	20						
27	Dasic Science	Chemistry	ECH	17103	02		02	02	50	40	25@   30	20						
3	Basic Mathematics		BMS	17104	04	01		03	100	40								
4	Engineering Graphics		EGG	17001	02		04				50#	20			50@	20		
5	Computer Fundamenta	ls	CMF	17002	01		04		1	-	50#*	20		-	25@	10		
	Basic Workshop Practi	Basic Workshop Practice (Civil Group)		17003	1		04		1	-				-	50@	20		
	Basic Workshop Practi- Group)	ce (Electrical	WPE	17004	1		04		1	ı		-		1	50@	20	50	
6	Basic Workshop Practi- Group)	ce (Electronics	WPX	17005			04			-			-	-	50@	20		
	Basic Workshop Practical & Chemical Group)	ce (Mechanical	WPM	17006	1		04		1	1				1	50@	20		
	Basic Workshop Practic Group)	ce (Computer	WPI	17007	1		04		1	1				1	50@	20		
	. C II . B W	1 22 77		TOTAL	14	01	18		300		150				150		50	

Student Contact Hours Per Week: 33 Hrs.

**Theory and practical periods of 60 minutes each.** Total Marks: **650** @ Internal Assessment, # External Assessment, #\* On Line Examination,

n, No Theory Examination.

Abbreviations: TH-Theory, TU-Tutorial, PR-Practical, OR-Oral, TW-Term work, SW-Sessional Work

- > Conduct two class tests each of 25 marks for each theory subject. Sum of the total test marks of all subjects is to be converted out of 50 marks as sessional work (SW).
- > Progressive evaluation is to be done by subject teacher as per the prevailing curriculum implementation and assessment norms
- > Code number for TH, PR, OR and TW are to be given as suffix 1, 4, 8, 9 respectively to the subject code as mentioned.
- ★ Basic Science is divided into two parts- Basic Physics and Basic Chemistry. Theory examination of both parts as well as practical examination of both parts will be conducted on separate days. Sum of theory marks of both parts shall be considered for passing theory examination of Basic Science. Similarly it is also applicable to practical examination. It is mandatory to appear theory and practical examination of both parts. Remaining absent in any examination of any part will not be declared successful for that examination head.
- \* Candidate remaining absent in examination of any one part of Basic Science subject i.e. Physics, Chemistry will be declare as Absent in Mark List and has to appear for examination. The marks of the part for which candidate was present will not be processed or carried forward.

Course Name: All Branches of Diploma in Engineering and Technology.

Course Code: AE/CE/CH/CM/CO/CR/CS/CW/DE/EE/EP/IF/EJ/EN/ET/EV/EX/IC/IE/IS/

ME/MU/PG/PT/PS/CD/CV/ED/EI/FE/IU/MH/MI/DC/TC/TX

Semester : First Subject Title : English

Subject Code: 17101

**Teaching and Examination Scheme:** 

Tea	ching Sc	heme			Examinati	on Scheme		
TH	TU	PR	PAPER HRS.	TH	PR	OR	TW	TOTAL
03		02	03	100			25@	125

### NOTE:

Two tests each of 25 marks to be conducted as per the schedule given by MSBTE.

> Total of tests marks for all theory subjects are to be converted out of 50 and to be entered in mark sheet under the head Sessional Work. (SW)

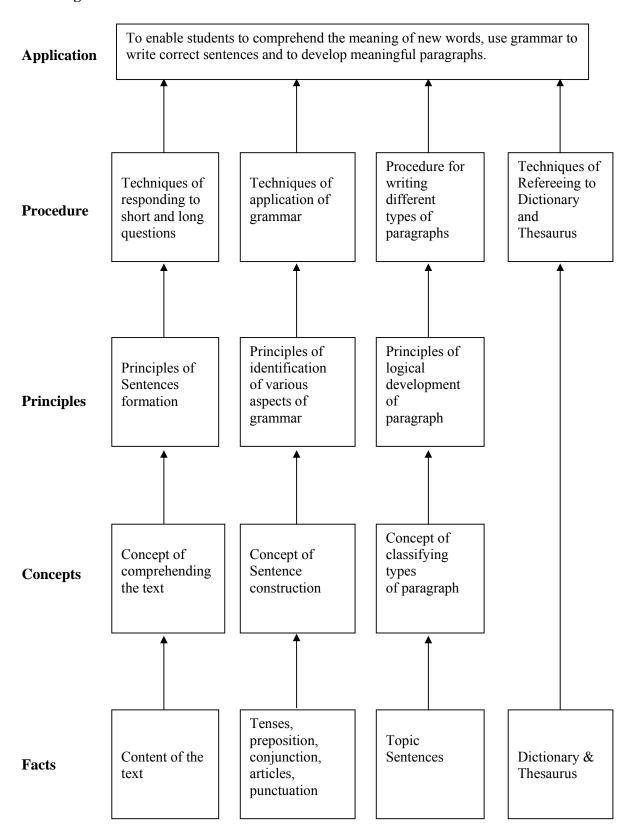
### **Rationale:**

The most commonly used medium to express oneself is language. English, being a global language, is used in all the spheres of human life i.e., personal, professional and social. A diploma student is expected to be proficient in English language and pursue the existing course of study to handle the future jobs. The content of the text includes the aspects related to language skills.

### **General Objectives:**

### Students will be able to;

- 1. Develop vocabulary.
- 2. Apply the rules of grammar.
- 3. Comprehend the given unseen passage.



# **CONTENTS: Theory**

Name of the Topic	Hours	Marks
PART I - Application of Grammar  Specific Objective:  ➤ Apply grammatical rules to form correct sentences.  Contents:  ■ Articles: Appropriate use of definite and indefinite Articles  ■ Prepositions: To use correct Prepositions as per context  ■ Conjunctions: Co-ordinating and sub-ordinating Conjunctions  ■ Tenses: Correct usages of past, present and future tenses  ■ Active and Passive voice: Use of Active and Passive voice	12	24
<ul> <li>Direct and Indirect sentences: Conversion of direct into indirect sentence and vice versa</li> </ul>		
PART II – Text  Specific Objectives:  ➤ Answer the questions based on the articles  ➤ State the meanings of the given words from the articles  Contents:  ■ Articles	20	32
PART III - Paragraph Writing  Specific Objective:  ➤ Write a paragraph on a given topic  Contents:  ■ Paragraph Writing: Elaborate and expand the ideas with cohesion, coherence and use of correct punctuation marks  ■ Types of Paragraph: Narrative, Descriptive, Technical, Comparison and Contrast  ■ Dialogue Writing: Based on various situations  ■ Speech Writing based on situations: Welcome Speech, Farewell Speech, Vote of Thanks and Introducing a Guest	06	16
PART IV – Comprehension  Specific Objective:  ➤ Comprehend and provide the answers on given passages  Contents:  ■ Comprehension of Passage: Comprehending questions and writing the answers on unseen passages	04	12
PART V- Vocabulary Building  Specific Objective:  ➤ Use correct words in given situations  Contents:  ■ Words Often Confused	06	16

<ul><li>Collocation</li><li>Prefix and Suffix</li><li>Synonyms and Antonyms</li></ul>			
Ţ	Cotal	48	100

### Skills to be developed in practicals:

#### **Intellectual Skills:**

- 1. Select appropriate words/verbs and formulate correct sentences
- 2. Develop ability of correct pronunciation
- 3. Report writing skills

### **Assignments:**

Journal consists of the following assignments:-

- 1. Punctuate 25 sentences given by the teacher.
- 2. Rewrite the passage/passages with correct form of verbs. [Teacher is expected to give passage /passages of verbs used wrongly [at least 25 verbs.]
- 3. Write 15 synonyms and 15 antonyms with the help of the thesaurus.
- 4. Write a paragraph each on descriptive, narrative, comparison, contrast and technical type in 75 to 100 words.
- 5. Write 10 words of prefixes and 10 words of suffixes and use them in sentences.
- 6. Select one news from any English newspaper. The news may be from any one of the following areas Social, environmental, financial, economics, sports, etc. Prepare a summary of the news and make it presentable by using relevant photographs/graphics.
- 7. Students will be given ten collocations, develop three sentences for each collocation.

# NOTE: The following assignment should be performed in the Language Laboratory/with the help of interactive media.

8. Listen and practice the dialogues with the help of interactive media/ interactive software.

### **Learning Resources:**

Sr. No.	Title	Author	Publisher
1	MSBTE TEXTBOOK		MSBTE
2	ESSENTIAL ENGLISH GRAMMAR	RAYMOND MURPHY	CAMBRIDGE
3	HIGH SCHOOL ENGLISH GRAMMAR AND COMPOSITION	WREN AND MARTIN	S CHAND & CO.

**Course Name : All Branches of Diploma in Engineering / Technology.** 

Course Code: AE/CE/CH/CM/CO/CR/CS/CW/DE/EE/EP/IF/EJ/EN/ET/EV/EX/IC/IE/IS/

ME/MU/PG/PT/PS/CD/CV/ED/EI/FE/IU/MH/MI/DC/TC/TX

Semester : First

**Subject Title: Basic Science (Physics)** 

Subject Code: 17102

**Teaching and Examination Scheme:** 

Teaching Scheme					Examinati	on Scheme		
TH	TU	PR	PAPER HRS	TH	PR	OR	TW	TOTAL
02		02	02	50	25@			75

### NOTE:

- > Two tests each of 25 marks to be conducted as per the schedule given by MSBTE.
- Total of tests marks for all theory subjects are to be converted out of 50 and to be entered in mark sheet under the head Sessional Work. (SW)
- ➤ Students should compulsory appear for Basic Science (Physics) & Basic Science (Chemistry) theory examination. There should be combined passing for the subject (40/100). Remaining absent in any examination of any part will not be declared successful for that examination head.
- ➤ Students should compulsory appear for Basic Science (Physics) & Basic Science (Chemistry) practical examination. There should be combined passing for the subject (20/50). Remaining absent in any examination of any part will not be declared successful for that examination head.

#### **Rationale:**

Physics is a foundation of all core technology subjects. Study of science and technology goes hand in hand. Technical knowledge can be gained more effectively using concepts of Physics. Curriculum of Engineering Physics includes fundamental concepts used in industrial applications.

Study of various properties of matter is helpful in the study of Strength of Material, Fluid mechanics, Fluid power etc., and selection of lubricant for machine parts. Property of Surface tension is applicable in Paint industry and capillarity phenomenon is useful in plumbing.

Thermal properties of matter are applicable in study of various core technology subjects like Thermal Engineering, Heat Transfer etc. Optical phenomena such as refraction and dispersion are required in higher study as well as in industry such as in characterization of material using Spectroscopy, X-ray diffraction (XRD), Atomic Force Microscopy (AFM).

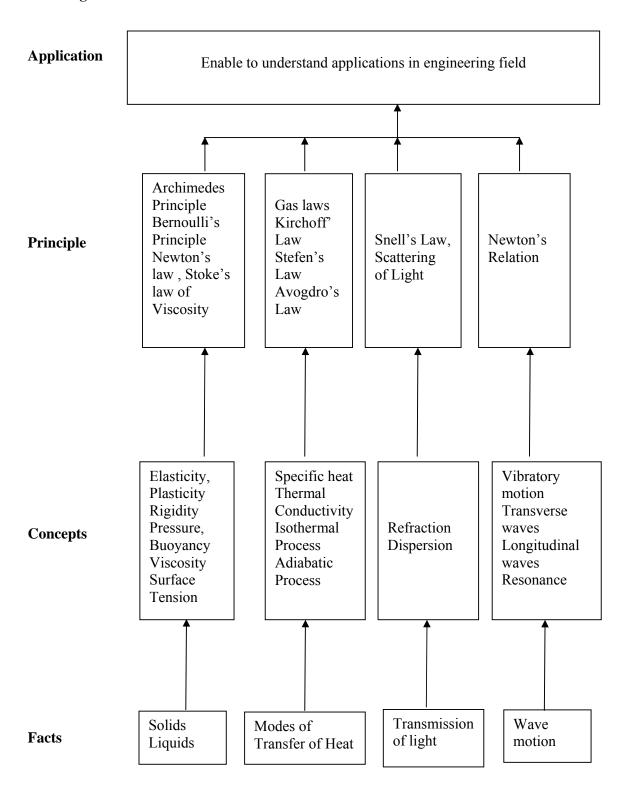
Study of wave motion, Simple Harmonic Motion and their behavior is useful in field of Civil Engineering, Electronics & Communication Engineering, Mechanical Engineering and Electrical Engineering.

Principle of Photocell and its applications are required in study of Solar cells, Photovoltaic cells.

### **General Objectives:** Student will be able to:

- 1. Understand method of selection of material for intended purpose.
- 2. Apply knowledge of good and bad conductors of heat in various engineering concepts.
- 3. Know the effect of interference between light waves.

- 4. Apply knowledge of characteristics of wave motion and resonance in engineering applications.
- 5. Apply Concept of photoelectric effect for applications like photovoltaic cell, Solar cell.



# Theory:

<b>Topic and Contents</b>	Hours	Marks
Topic 1] Properties of solids:		
Specific Objectives		
Calculate the Young's Modulus of material of wire.		
• Elasticity: Definitions of deforming force, restoring force, elasticity,		
plasticity, Factors affecting elasticity.		
• Stresses: Tensile, Compressive, Volumetric and Shear stress,		
• Strains: Tensile, Volumetric and Shear strain.	05	08
Elastic limit, Hooke's law.		
• Elastic co-efficient- Young's modulus, bulk modulus, modulus of		
rigidity and relation between them		
Stress -strain diagram, behavior of wire under continuously increasing		
load, yield point, ultimate stress, breaking stress, factor of safety.		
compressibility, Poisson's ratio.  Topic 2] Properties of liquids		
Specific objectives:		
Determine the surface tension of the given liquid		
Determine the surface tension of the given inquid  Determine the coefficient of viscosity by Stoke's method.		
2.1 Fluid friction: [8 Marks]		
• Pressure , pressure-depth relation ( $P = \rho h g$ ), atmospheric pressure,		
Pascal's law, Archimedes's principle.		
Viscous force, definition of viscosity, velocity gradient, Newton's law		
of viscosity, coefficient of viscosity and its SI unit.		
Streamline and turbulent flow with examples, critical velocity,		
Reynold's number and its significance.	09	12
<ul> <li>Up thrust force, terminal velocity, Stokes law, and derivation of</li> </ul>		
coefficient of viscosity by Stoke's method, effect of temperature and		
adulteration on viscosity of liquid.		
2.2 Surface tension : [4 Marks]		
Cohesive and adhesive force, Laplace's molecular theory of surface		
tension, Surface Tension: definition and unit, effect of temperature on		
surface tension.		
Angle of contact, Capillarity and examples of capillary action,		
derivation of expression for surface tension by capillary rise method,		
applications of surface tension.		
Topic 3] Thermal properties of matter: Specific objectives:		
> Distinguish between isothermal and adiabatic process.		
<ul> <li>Determine the relation between specific heats.</li> </ul>		
3.1 Modes of transformation of heat : [6 Marks]		
Difference between heat and temperature, definition of calorie,		
Absolute zero, units of temperature: °C, °F, °K, with their conversion.	08	12
Conduction, law of thermal conductivity, coefficient of thermal		
conductivity, good conductors of heat & insulators with suitable		
examples, applications of conduction. Convection, applications of		
convection. Radiation, applications of radiation.		
3.2 Gas laws: [6 Marks]		
Gas Laws: Boyle's law, Charles law, Gay lussac's law (Statement and		

	T	
mathematical equation only)		
• Perfect gas equation (PV=RT) (No derivation), specific heat of a		
substance, SI unit, specific heat of gas at constant volume ( $C_V$ )		
specific heat of gas at constant pressure (C <sub>P</sub> ), ratio of specific heat		
,Mayer's relation between C <sub>P</sub> and C <sub>V</sub> ,isothermal process, adiabatic		
process, difference between isothermal process and adiabatic process.		
Topic 4] Optics		
Specific objectives:		
Calculate refractive index of prism.		
Determine the numerical aperture of optical fiber		
Refraction of light: [ 6 Marks]	0.4	06
Refraction of monochromatic light, Snell's law, Derivation of prism	04	06
formula, total internal reflection, critical angle.		
• Optical fibre: principle, structure of optical fiber, propagation of light		
wave through optical fibre, derivation of numerical aperture and		
acceptance angle.		
Topic 5] Wave motion		
Specific objectives:		
Differentiate between transverse waves and longitudinal waves		
➤ Derive expression for displacement, velocity and acceleration of a body		
executing SHM		
5.1 Wave motion: [6 Marks]		
Definition of a wave, wave motion, wave velocity, wave period, wave		
frequency, wave length, vibratory motion, periodic motion, amplitude		
of a vibrating particle, derivation of $v = n \lambda$		
<ul> <li>Simple harmonic motion (SHM), examples of SHM, equation of SHM,</li> </ul>	06	12
expression of velocity and acceleration of a body executing SHM.		12
Types of progressive waves: transverse and longitudinal waves with		
examples.		
5.2 Resonance: [6 Marks]		
Stationary wave, formation of stationary wave, examples of stationary		
wave, characteristics of stationary waves, free and forced vibrations		
with examples.		
<ul> <li>Resonance: definition of resonance, examples of resonance, formula to</li> </ul>		
calculate velocity of sound by resonance tube method.		
TOTAL	32	50
IOIAL	34	30

### **Practical:**

### Skills to be developed

### 1) Intellectual skills-

- Select proper measuring instruments
- Verify the principles, laws, using given instruments under different conditions.
- Read and interpret the graph.
- Interpret the results from observations and calculations.

### 2) Motor skills-

- Handle the instruments.
- Measuring physical quantities accurately.
- Observe the phenomenon and to list the observations in a tabular form.
- Plot the graphs.

### List of experiments

- 1. Know your Physics Laboratory, measuring instruments and interpretation of graph.
- 2. Measure the dimensions of given objects using vernier caliper.
- 3. Measure the dimensions of given objects using micrometer screw gauge.
- 4. Determine Young's modulus of elasticity of metal wire by using Searle's apparatus.
- 5. Determine coefficient of viscosity of given liquid using Stoke's Method
- 6. Determine surface tension of liquid by capillary rise method using travelling microscope.
- 7. Determine the coefficient of thermal conductivity of copper by Searle's method
- 8. Determine refractive index of liquid by concave mirror.
- 9. Determine stiffness constant 'K' of a helical spring.

### **Learning Resources:**

### 1. Reference Books:

Sr. No.	Title	Author	Publisher
01	Engineering Physics	B.L. Theraja	S. Chand Publishers – New Delhi
02	Engineering Physics	V. Rajendran	Tata McGraw-Hill Publications
03	Conceptual Physics	P. G. Hewitt	Pearson education (Tenth edition)
04	Physics- Std XI, Std XII	-	HSC board/CBSE Board
05	Engineering Physics	R.K.Gaur and	Dhanpat Rai Publication,
03	Engineering Physics	S.L.Gupta	New Delhi.

#### 2. Websites:

http://hyperphysics.phy-astr.gsu.edu/hbase/permot2.html

http://physics.info

http://inventors.about.com/od/xyzstartinventions/a/x-ray.htm

http://www.kettering.edu/physics/drussell/Demos/waves/wavemotion.html

http://physics.usask.ca/~hirose/ep225/anim.htm

http://hyperphysics.phy-astr.gsu.edu/hbase/geoopt/dispersion.html

#### 3) Videos:

- 1. http://www.youtube.com/watch?v=u5AxlJSiEEs: Demonstration showing **surface tension** of water using screen
- 2. http://www.youtube.com/watch?v=v5h3h2E4z2Q Demonstration showing Photoelectric effect and Photo Cell
- 3. http://www.youtube.com/watch?v=42Qv8lkB-nM Demonstration showing viscosity of various liquids
- 4. http://www.can-do.com/uci/ssi2003/gas-laws.html Demonstration of various Gas Laws

#### 4) CD:

Educational Cd of NCERT Educational cd of Pearson education India

#### **5) PPT:**

www.slidehare.net/donpraju/photoelectriceffect-ppt www.khanacademy.com Course Name: All Branches of Diploma in Engineering and Technology

Course Code: AE/CE/CH/CM/CO/CR/CS/CW/DE/EE/EP/IF/EJ/EN/ET/EV/EX/IC/IE/IS/

ME/MU/PG/PT/PS/CD/CV/ED/EI/FE/IU/MH/MI/DC/TC/TX

Semester : First

**Subject Title: Basic Science (Chemistry)** 

Subject Code: 17103

#### **Teaching and Examination Scheme:**

Teaching Scheme					Examinat	ion Scheme		
TH	TU	PR	PAPER HRS	TH	PR	OR	TW	TOTAL
02		02	02	50	25@			75

#### Note:

> Two tests each of 25 marks to be conducted as per the schedule given by MSBTE.

- Total of tests marks for all theory subjects are to be converted out of 50 and to be entered in mark sheet under the head Sessional Work. (SW).
- ➤ Students should compulsory appear for Basic Science (Physics) & Basic Science (Chemistry) theory examination. There should be combined passing for the subject (40/100). Remaining absent in any examination of any part will not be declared successful for that examination head.
- > Students should compulsory appear for Basic Science (Physics) & Basic Science (Chemistry) practical examination. There should be combined passing for the subject (20/50). Remaining absent in any examination of any part will not be declared successful for that examination head.

### **Rationale:**

Basic Chemistry is the basic science which is essential to all engineering courses. For an engineer, the usage of equipments and instruments would require knowledge of chemical substances, their composition and properties. Hence the content of this subject provides knowledge of engineering materials. This knowledge also aims to bridge the theoretical concepts and their practical engineering applications, thus highlighting the role of chemistry in the field of engineering. It helps in understanding chemical and physical properties of engineering materials.

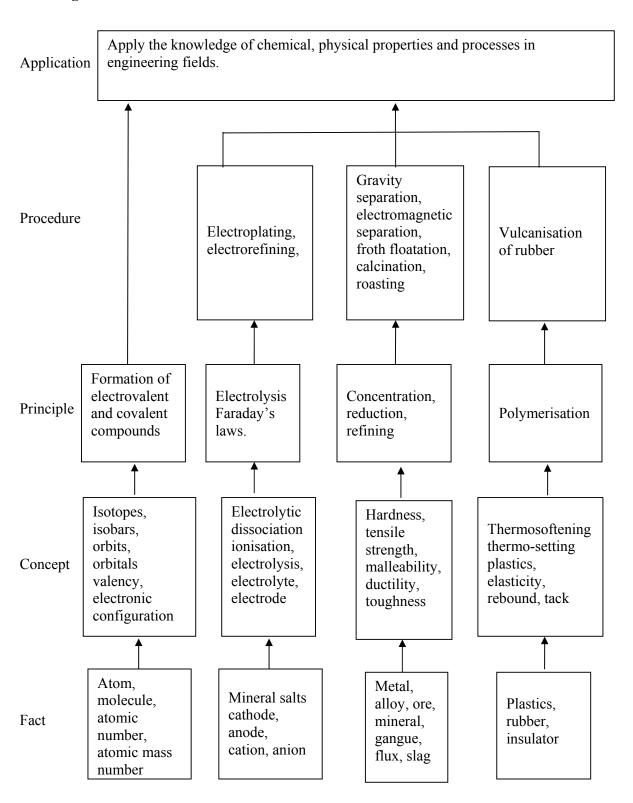
The content of this curriculum has four units which provide the knowledge of chemical bonding, mechanisms of various applications of electrochemistry. It also provides in depth knowledge of extraction processes, properties and applications of metals and alloys. The non-metallic materials like plastics, rubber, insulators are the back bone of developing industries.

### **General Objectives:**

The student will be able to

- 1. Know the concepts of valence electrons and valency of elements.
- 2. Apply the knowledge of electrolysis in engineering applications.
- 3. Understand the formation of various molecules.

- 4. Apply the properties of metals and alloys in engineering field.
- 5. Use non-metallic materials in engineering applications.



### **Theory Content:**

Topic and Contents	Hours	Marks
Topic 1] Chemical Bonding:		
Specific Objectives:		
Predict valence electrons and valency of elements.		
Draw schematic diagram for formation of molecules.		
1.1 Atomic Structure : [8 Marks]		
• Definition of atom, Bohr's atomic model, structure of modern atom,		
characteristics of fundamental particles of an atom, definition of atomic		
number, atomic mass number and their differences, Isotopes and Isobars:		
Definitions, examples and distinction, applications of carbon and cobalt isotopes.		
Orbits: Bohr's energy levels, sub-energy levels, s, p, d, f orbitals, shapes and	00	12
description of s-orbital and p- orbital. Distribution of electrons in orbitals:	08	12
Definition of electronic configuration, Aufbau's principle, Hund's rule, orbital		
electronic		
configurations (s, p, d, f) of elements having atomic number 1 to 30,		
1.2 Valency: [4 Marks]		
Definitions of valence electrons, valency.		
• Definition of electrovalency, positive and negative electrovalency, formation		
of Electrovalent compounds-MgO, CaCl <sub>2</sub>		
• Definition of covalency, single, double and triple covalent bonds, formation		
of Covalent compounds $H_2O, CO_2, N_2$		
Topic 2] Electrochemistry:		
Specific Objectives:		
Describe the mechanism of electrolysis.		
➤ Identify the role of electrodes in application of electrolysis.		
2.1 Basic concepts of electrolysis: [4 Marks]		
• Electrolyte, types of electrolyte- strong and weak electrolyte, their		
difference.		
• Ionisation and electrolytic dissociation, Arrhenius theory of electrolytic		
dissociation, degree of ionization, factors affecting degree of ionization.		
Definitions of electrolytic cell, electrodes-cathode, anode, electrode		
potential-oxidation potential and reduction potential.	10	14
2.2 Electrolysis: [10 Marks]	10	14
• Mechanism of electrolysis- Electrolysis, electrochemical series for cations		
and anions,		
• Mechanism of electrolysis of CuSO <sub>4</sub> solution by using platinum		
electrodes and copper electrodes		
• Applications of electrolysis- Electroplating of silver, electro refining of		
blister copper,		
• Faraday's laws of electrolysis: Faraday's first and second law, relation		
between electrochemical equivalent and chemical equivalent, Numericals.		
• pH and pOH:		
Definition of pH, pOH, pH Scale, Numericals.		
Topic 3] Metals and Alloys:		
Specific Objectives:		
> Identify the properties of metals and alloys related to engineering		
applications.	08	12
Describe the process of extraction of metals.		
3.1 Metals: [8 Marks]		

<ul> <li>Occurrence of metals in free and combined state, definitions- mineral, ore, gangue, flux and slag, metallurgy.</li> <li>Metallurgy- Detailed Flow chart for extraction of metal,</li> <li>Important extraction processes-Concentration-gravity separation, electromagnetic separation, froth floatation, calcination and roasting, Reduction-smelting, aluminothermic process, Refining- poling, electrorefining</li> <li>Mechanical properties of metals- Hardness, ductility, malleability, tensile strength, toughness, machinability, weldability, forging, soldering, brazing, castability.</li> </ul>		
3.2 Alloys: [4 Marks]		
<ul> <li>Definition, purposes of making alloys with examples.</li> </ul>		
Preparation methods- Fusion, Compression		
<ul> <li>Classification of Alloys- Ferrous and non ferrous alloys with examples.</li> </ul>		
• Examples of alloys- Composition, properties and applications of duralumin,		
Woods metal, babbit metal.		
Topic 4 ] Non-metallic Engineering Materials:		
Specific Objectives:		
Distinguish between thermosoftening and thermosetting plastics.		
List the properties of rubber		
> State the applications of thermal insulators.		
4.1 Polymers (Plastics, Rubber): [8 Marks]		
• Plastics: Definition of plastic, polymer, polymerisation, types of		
polymerisation with examples.		
Types of plastic- thermo softening plastics and thermosetting plastics and		
their difference, properties and applications of plastics.		
Rubber: Types of rubber.  Note: Types of rubber: Typ	06	12
• Natural Rubber- definition, drawbacks of natural rubber, vulcanization of		
rubber with chemical reaction, applications of vulcanized rubber.  Synthetic rubber- definition, difference between natural and synthetic		
rubber, examples of synthetic rubber, properties of synthetic rubber like -		
elasticity, tack, and abrasion resistance, their definition and related		
applications.		
4.2 Thermal Insulators [4 Marks]		
• Thermal Insulators -Definition, characteristics of thermal insulators,		
classification- organic and inorganic thermal insulators, their examples,		
preparation, properties and applications of thermocole and glasswool.		
Total	32	50

### **Practical:**

### **Intellectual Skills:**

- 1. Analyse given solution and to find the chemical properties of metallic and non-metallic ions.
- 2. Interpret the results of experiments or numerical values.
- 3. Understand the set up of the experiment.
- 4. Verify the laws and characteristics.

### **Motor Skills:**

- 1. Handle various laboratory reagents.
- 2. Accurately measure proper quantity of various chemicals.
- 3. Observe correct colour of precipitate, evolution of gas.
- 4. Connect electrical circuit as per the circuit diagram.

- 5. Proficiently handle apparatus and equipments to perform experiments.
- 6. Observe the completion of reaction.

#### **List of Experiments:**

Sr. No.	Name of the experiment
1	Know your Chemistry laboratory and prepare sample solutions of different concentrations.
2	Determine the basic radical (metallic ion) and acidic radical (non-metallic ion) by qualitative analysis of given salt solution no-1.
3	Determine the basic radical (metallic ion) and acidic radical (non-metallic ion) by qualitative analysis of given salt solution no-2.
4	Determine the basic radical (metallic ion) and acidic radical (non-metallic ion) by qualitative analysis of given salt solution no-3.
5	Determine the basic radical (metallic ion) and acidic radical (non-metallic ion) by qualitative analysis of given salt solution no-4.
6	Determine the basic radical (metallic ion) and acidic radical (non-metallic ion) by qualitative analysis of given salt solution no-5.
7	Calculate the electrochemical equivalent of copper by electrolysis of copper sulphate solution using copper electrodes.
8	Determine pH value of given solutions by using pH paper, universal indicator and pH meter.
9	Prepare Phenol formaldehyde resin used in manufacturing of Bakelite plastic.

### **Learning Resources:**

### 1. Reference books:

Sr. No.	Author	Name of the book	Publisher
1	Jain and Jain	Engineering Chemistry	Dhanpat Rai and Sons
2		Engineering Chemistry	Wiley India Edition
3	B. K. Sharma	Industrial Chemistry	Goel Publication
4	S. S. Dara	Engineering Chemistry	S. Chand Publication

### 2. List of web sites/ Videos and animations:

#### **Chemical Bonding**

http://cas.sdss.org/dr6/en/proj/advanced/spectraltypes/energylevels.asp

http://en.wikipedia.org/wiki/Matter

http://en.wikipedia.org/wiki/Electron configuration

http://www.chemguide.co.uk/atoms/propsmenu.html#top

http://www.chem1.com/acad/webtext/chembond/

http://www.footprints-science.co.uk/Chemistry.htm

http://www.youtube.com/watch?v=8tqfDE6vqcs&feature=related (Ionic Bonding)

http://www.youtube.com/watch?v=KjoQHqgzda8&feature=related (Chemical Bonding)

http://dwb4.unl.edu/chemAnime/ECONFIG/ECONFIG.html (electronic Configuration)

http://employees.oneonta.edu/viningwj/sims/atomic\_electron\_configurations\_s1.html (electronic Configuration)

http://employees.oneonta.edu/viningwj/sims/atomic\_electron\_configurations\_s2.html (electronic Configuration of Ions)

http://www.kentchemistry.com/links/AtomicStructure/PauliHundsRule.htm (Hunds Rule)

http://www.quimica3d.com/animations/en-21a.php (Orbital)

http://www.ausetute.com.au/lewisstr.html (Lewis Structure)

http://winter.group.shef.ac.uk/orbitron/AOs/2p/index.html (Atomic Orbitals)

http://ippex.pppl.gov/interactive/matter/molecule.html

http://www.kentchemistry.com/links/bonding/typesofBonds.htm (Chemical Bond)

### **Electrochemistry**

http://en.wikipedia.org/wiki/Electrolysis

http://www.chem1.com/acad/webtext/elchem/

http://www.splung.com/content/sid/3/page/batteries

www.teachnet-uk.org.uk/...Metals/...metals/Properties%20of%20Meta...

http://www.authorstream.com/Presentation/aSGuest33360-286609-froth-flotation-Entertainment-ppt-powerpoint/

http://dwb4.unl.edu/chemAnime/index.htm

http://physchem.co.za/OB12-che/electrolysis.htm#copper (Electrochemistry)

http://www.mindzeit.com/chemistry.php

### **Metals and Alloys**

http://en.wikipedia.org/wiki/Metal

#### Plastic and Rubber

http://www.tvo.org/iqm/plastic/animations.html# (Addition Polymerization)

http://www.tvo.org/iqm/plastic/animations.html# (Condensation Polymerization)

http://www.chemistryland.com/PolymerPlanet/Polymers/PolymerTutorial.htm (Plastic)

http://www.elmhurst.edu/~chm/vchembook/403rubber.html (Rubber)

Course Name: All Branches of Diploma in Engineering and Technology

Course Code: AE/CE/CH/CM/CO/CR/CS/CW/DE/EE/EP/IF/EJ/EN/ET/EV/EX/IC/IE/IS/

ME/MU/PG/PT/PS/CD/CV/ED/EI/FE/IU/MH/MI

Semester : First

**Subject Title: Basic Mathematics** 

Subject Code: 17104

#### **Teaching and Examination Scheme:**

Teaching Scheme					Examinati	on Scheme		
TH	TU	PR	PAPER HRS TH PR OR TW TOTAL				TOTAL	
04	01		03	100				100

#### **Notes:**

> Two tests each of 25 marks to be conducted as per the schedule given by MSBTE.

> Total of tests marks for all theory subjects are to be converted out of 50 and to be entered in mark sheet under the head Sessional Work. (SW)

#### **Rationale:**

Mathematics is the foundation of science and technology. The study of basic mathematics is helpful to understand concepts of Engineering. This subject enhances logical thinking capability. It also improves the systematic approach in solving engineering problem.

Algebra provides the language and abstract symbols of mathematics. It also helps to use that Language in real-life applications.

Matrix and Determinant topics are helpful for finding optimum solution of system of simultaneous equations which are formed in the various branches of engineering using different parameters.

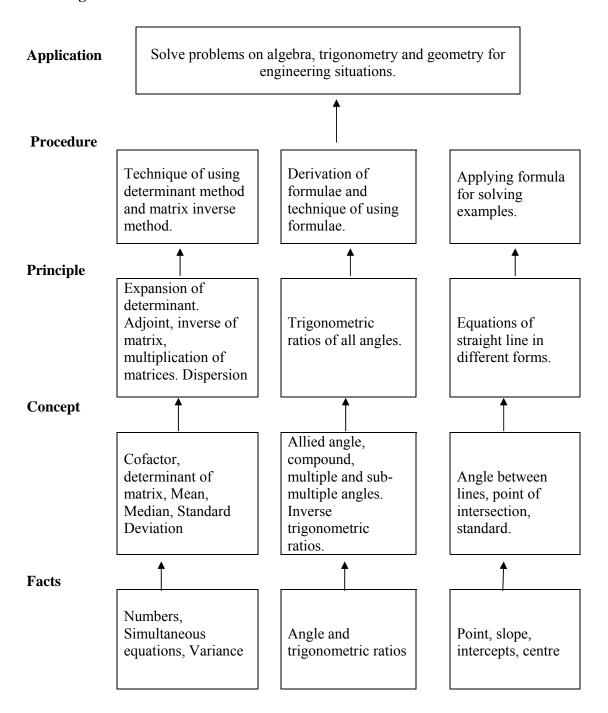
Trigonometry is the study of triangles and angles.

Geometry gives emphasis on understanding the deductive reasoning process. It includes writing derivations of theorems and giving geometric relationships by reasoning. Co- ordinate geometry plays an important role in Animation, AutoCAD, Computer graphics etc. Contents of this subject will form foundation for further study in mathematics.

#### **General Objectives:**

Student will be able to:

- 1. Apply Cramer's rule and matrix method to solve simultaneous equations in three variables.
- 2. Use concept of allied angle, compound angle, multiple and sub-multiple angles to solve engineering problems.
- 3. Use factorization and de-factorization formulae to solve examples.
- 4. Understand the relationship of two variables.



### Theory

Topic and Contents	Hours	Marks
Topic - I Algebra		-
1.1 -Determinant 04		
Specific objectives:		
➤ Solve simultaneous equations in three variables using Cramer's rule.	04	
<ul> <li>Definition and expansion of determinant of order 3.</li> </ul>		
<ul> <li>Cramer's rule to solve simultaneous equations in three variables.</li> </ul>		
1.2 - Matrices 16		
Specific objectives:		
Perform all algebraic operations on matrices.		
Solve simultaneous equations in three variables.		
<ul> <li>Definition of a matrix of order m x n and types of matrices.</li> </ul>		
<ul> <li>Algebra of matrices with properties and examples.</li> </ul>	10	
<ul> <li>Transpose of a matrix with properties.</li> </ul>		
<ul> <li>Cofactor of an element of a matrix.</li> </ul>		32
<ul> <li>Adjoint of matrix and inverse of matrix by adjoint method.</li> </ul>		32
<ul> <li>Solution of simultaneous equations containing two and three</li> </ul>		
unknowns by matrix inversion method.		
1.3 -Partial Fraction 12		
Specific objectives:		
Find partial fraction of proper and improper fraction.		
<ul> <li>Definition of fraction, proper, improper fraction and partial fraction.</li> </ul>		
<ul> <li>Resolve proper fractions into partial fraction with denominator</li> </ul>	08	
containing	00	
i) non repeated linear factors,		
ii) repeated linear factors,		
iii) non repeated quadratic irreducible factors.		
<ul> <li>To resolve improper fraction in to partial fraction.</li> </ul>		

Topic 2- Trigonometry		
2.1 Trigonometric Ratios of Allied, Compound, Multiple and Sub-Multiple Angles 16		
<ul> <li>Specific objectives:</li> <li>Solve examples of allied angle, compound angle, multiple and submultiple angles.</li> <li>Trigonometric ratios of any angle.</li> <li>Definition of allied angle, compound, multiple and sub-multiple angles.</li> <li>Trigonometric ratios of above angles with proofs. Simple examples</li> </ul>	10	
2.2 Factorization and De-factorization Formulae 12		
<ul> <li>Specific objectives:</li> <li>Derive factorization and de-factorization formulae to solve examples.</li> <li>Formulae for factorization and de-factorization with proof and examples.</li> </ul>	08	40
2.3 Inverse Trigonometric Ratios 12		
<ul> <li>Specific objectives:</li> <li>Solve examples of inverse trigonometric ratios.</li> <li>Definition of inverse trigonometric ratios.</li> <li>Principal value of inverse trigonometric ratios.</li> <li>Relation between inverse trigonometric ratios with proof and examples.</li> </ul>	08	
Topic 3- Co – Ordinate Geometry		
<ul> <li>3.1 Straight Line</li> <li>Specific objectives:</li> <li>Solve problems with given condition.</li> <li>Angle between two lines with proof. Examples.</li> <li>Condition of parallel and perpendicular lines.</li> <li>Point of intersection of two lines, equation of line passing through point of intersection with given condition.</li> <li>Perpendicular distance between point and line with proof and examples.</li> <li>Distance between two parallel line with proof and examples.</li> </ul>	10	16
Topic 4 - Statistics		
<ul> <li>4.1 Measures of Dispersion</li></ul>	06	12
Total	64	100

### **Tutorials:**

Note: 1) Tutorials are to be used to get enough practice.

1) Make group of 20 students and for each group minimum 10 problems are to be given.

### **List of tutorial:**

Sr. No.	Topic for tutorial						
1	Determinant.						
2	Matrices (Algebra of matrices)						
3	Matrices (Adjoint, inverse and solution of equations using matrix inversion method)						
4	Partial fraction.						
5	Trigonometric ratio of allied, compound, multiple and sub-multiple angles.						
6	Factorization and de- factorization formulae.						
7	Inverse trigonometric ratios.						
8	Straight line.						
9	Statistics( Measure of Dispersion)						

### **Learning Resources:**

### 1) Books:

Sr. No	Title	Title Authors	
1	Mathematics for Polytechnic	S.P. Deshpande	Pune Vidyarthi Griha.
2	Trigonometry	S. L. Loney	S. Chand Publication
3	Matrices	Ayres	Schuam series McGraw Hill
4	Higher Engineering Mathematics	B. S. Grewal	Khanna publication
5	Engineering Mathematics	S. S. Sastry	Prentice Hall of India

### 2) Websites:

i) www.khan Academy

Course Name: All Branches of Diploma in Engineering and Technology.

Course Code: AE/CE/CH/CM/CO/CR/CS/CW/DE/EE/EP/IF/EJ/EN/ET/EV/EX/IC/IE/IS/

ME/MU/PG/PT/PS/CD/CV/ED/EI/FE/IU/MH/MI/DC/TC/TX

Semester : First

**Subject Title: Engineering Graphics** 

Subject Code: 17001

**Teaching and Examination Scheme:** 

Tea	ching Sch	eme			Examinati	on Scheme		
TH	TU	PR	PAPER HRS TH PR OR TW TOTAL					
02		04			50#		50@	100

**Notes**: - 1) Students should use the A3 size sketchbook for class works.

2) Use approximately 570mm×380mm size drawing sheet for term work.

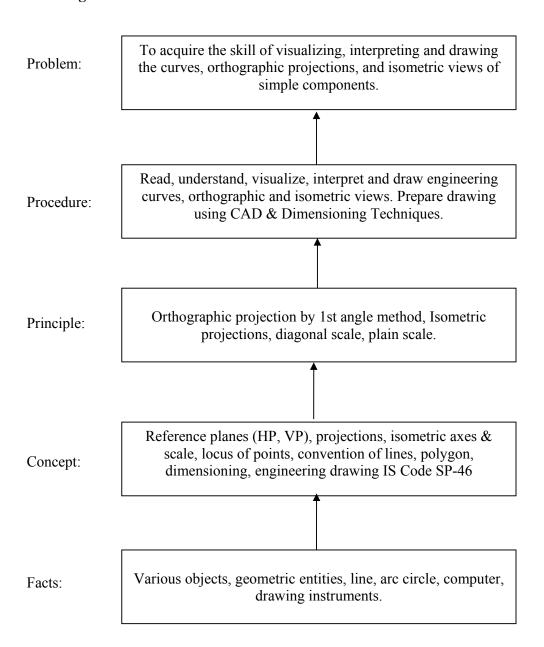
#### **Rationale:**

Engineering Graphics is the language of engineers. The concepts of Engineering Graphics are used to develop, express the ideas, and convey the instructions which are used to carry out jobs in the field Engineering. The course illustrates the techniques of graphics in actual practice. This preliminary course aims at building a foundation for the further course in drawing and other allied subjects. This subject is useful in developing drafting and sketching skills of students.

### **Objectives:**

The student after studying this subject will be able to:-

- 1) Draw different engineering curves and know their applications.
- 2) Draw orthographic projections of different objects.
- 3) Visualize three dimensional objects and draw Isometric Projections.
- 4) Draw simple geometrical figures using CAD package.



### Theory:

Name of the Contents	Hours
1. Principles of Drawing	
Specific Objective	
➤ Use Instruments for drawing, Scales, Lines, & there applications.	
> Draw a basic 2-D geometrical entities using CAD.	
1.1 Drawing Instruments and their uses	
Standard sizes of drawing sheets (ISO-A series)	
• Letters and numbers (single stroke vertical)	
• Convention of lines and their applications.	06
<ul> <li>Scale (reduced, enlarged &amp; full size) plain scale and diagonal scale.</li> </ul>	
<ul> <li>Dimensioning technique as per SP-46 (Latest edition) – types and applications of</li> </ul>	
chain, parallel and coordinate dimensioning	
chain, paraner and coordinate difficustoffing	
1.2 Introduction to CAD software (Basic commands like draw, modify).	
• Advantages of CAD	
Geometrical constructions	
2. Engineering curves & Loci of Points.	
Specific Objective	
> Draw Conic curves, involute, Cycloid & know their applications	
Draw helix, spiral, & loci of points from given data.	
2.1 Carria Gardian	
2.1 Conic Section	
To draw an ellipse by Arcs of circle method & Concentric circles method.  The draw and ellipse by Arcs of circle method & Concentric circles method.	
To draw a parabola by Directrix and focus method & Rectangle method	
• To draw a hyperbola by Transverse Axis and focus method & rectangular hyperbola	09
(Inclined axes).	
2.2 Engineering curves	
• To draw involutes of circle & pentagon,	
To draw a cycloid, epicycloids, hypocycloid	
• To draw Helix & Archimedean spiral.	
• Loci of points on any link of (i) 4 bar mechanism and (ii) Single slider crank	
mechanism with given specifications.	
3. Orthographic projections	
Specific Objective	
Visualize, interpret & draw orthographic views from given pictorial view.	
	08
• 3.1 Introduction to Orthographic projections.	
• 3.2 Conversion of pictorial view into Orthographic Views (First Angle	
Projection Method Only) – elevation, plan and end view	
• 3.3 Selection of section plains and drawing sectional view (simple object)	
Chapter 4.Isometric projections	
Specific Objective	
Visualize interpret & draw isometric view from given orthographic views	09
• 4.1 Isometric scale, comparison of true scale with isometric scale	
<ul> <li>4.1 Isometric searc, comparison of true searc with isometric searc</li> <li>4.2 Conversion of orthographic views into isometric View / projection</li> </ul>	
Total	32
Total	34

#### **Practical:**

### Skills to be developed for practical:

#### **Intellectual skills:**

- 1. To develop ability to solve problems on geometrical constructions.
- 2. To develop ability to differentiate between conic and curves
- 3. Able to interpret the given mechanisms and locus of points.
- 4. Develop ability to interpret first angle projection method.
- 5. To interpret and able to solve problem on orthographic projection of given object.
- 6. Develop ability to differentiate between isometric view and isometric projections.
- 7. To differentiate between Isometric scale and true scale

#### **Motor Skills:**

- 1. To develop ability to draw the geometrical constructions by computer. Using CAD
- 2. To develop ability to draw different types of curves.
- 3. Develop ability to draw orthographic projections by first angle projection method
- 4. Develop ability to draw isometric views and isometric projections from given orthographic views of an object using computer.

#### **List of Practical:**

#### **List of Practical**

### **1.Geometrical Constructions Using CAD** - (1 Sheet)

Using CAD, draw the following figures with dimensions-

Rectangle, circle, pentagon, hexagon, and two composite figures involving tangential exercises.

- **2. Engineering curves &Loci of points** (1 Sheet)
- i) Three different curves are to be draw using any one method.
- ii) Draw locus of point on anyone mechanism

### **3. Orthographic projections** - (Total 2 Sheets)

Two objects by first angle projection method –

- Full orthographic views -One sheet
- Sectional orthographic views—One sheet
- **4. Isometric projection -** (Total 2 sheets)
- Isometric views of two objects- One sheet
- Isometric projection of two objects One sheet

#### Learning Resources: -

### 1. Books: -

Sr. No.	Author	Title	Publication	
1	N. D. Bhatt	Engineering Drawing	Charotar Publishing House 2010	
2	Amar Pathak	Engineering Drawing	Dreamtech Press, 2010	
3	D.Jolhe	Engineering Drawing	Tata McGraw Hill Edu., 2010	
4	M.B.Shah,	Engineering Drawing	Pearson, 2010	

	B.C.Rana			
5	R. K. Dhawan	Engineering Drawing	S. Chand Co., Reprint 2010	
6	K. L. Narayan, P.	Text Book on Engineering	Scitech Publications, 24 <sup>th</sup> Reprint	
6 Kannaiah		Drawing	August 2011	
7	K. Venugopal	Engineering Drawing and	New Age Publication, Reprint	
/	K. Venugopai	Graphics + AutoCAD	2006	
0	IC Codo CD 46	Engineering Drawing Practice		
8	IS Code, SP – 46	for schools and colleges		

### 2. Video Cassettes / CD's

1. Instructional / Learning CD developed by ARTADDICT.

Course Name: All Branches of Diploma in Engineering and Technology.

Course Code: AE/CE/CH/CM/CO/CR/CS/CW/DE/EE/EP/IF/EJ/EN/ET/EV/EX/IC/IE/IS/

ME/MU/PG/PT/PS/CD/CV/ED/EI/FE/IU/MH/MI/FE/IC/IE/IF/IS/IU/ME/

MH/MI/MU/PG/PS/PT

Semester : First

**Subject Title: Computer Fundamentals** 

Subject Code: 17002

### **Teaching and Examination Scheme:**

Teaching Scheme Examination Scheme								
TH	TU	PR	PAPER HRS	THE PRESENTATION OF THE TOTAL				
01		04			50* #		25@	75

### \* On Line Examination

#### Rationale:

Since early 21<sup>st</sup> Century the use of Computer has been so rapidly that it is difficult to think of an area where computers are not being used. It is very desirable that everyone should have good knowledge of computer.

Main purpose of this subject is how to use a computer for basic needs. This subject covers application softwares like MS-Word, MS-Excel, MS-PowerPoint.

It is a gateway to wonderful world of information and part of various applications like business, academic, hospitals, construction, designing, chemical fields and many more.

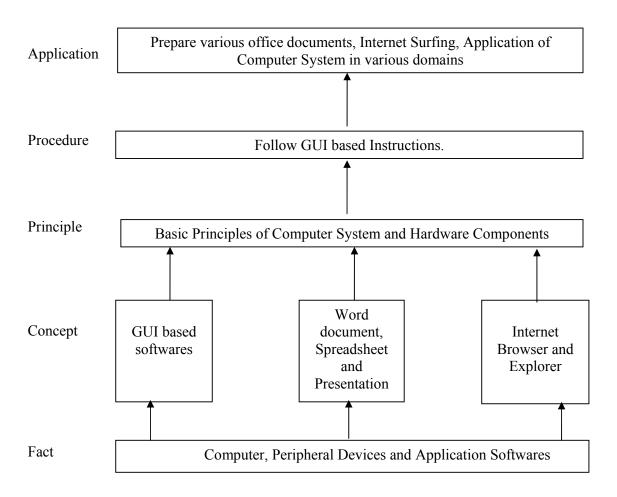
#### **Intellectual Skills:**

Students should be able to:

- 1. Use of Operating System.
- 2. Use MS- Word, MS-Excel, MS- PowerPoint, efficiently for documentation.
- 3. Use browser for accessing Internet.

#### **Motor Skills:**

Handle Personal Computer System.



### **Contents:**

### Note:

- 1. It is suggested that the separate batch should be formed for students having less computer background.
- 2. Contents of theory are to be taught in practical period with the help of LCD projector.

Sr. No	Activity/Topics	Hours	
1	Algorithms-Introduction, Three Basic Operations, Procedures and Programs	1	
2	Data Representation- Representing different symbols, minimizing errors, Representing more Symbols, Generic Formula, the ASCII code, the EBCDIC code, Rules of Decimal number System and its conversion to binary  Multimedia- Digital images, analog to digital conversions, digital audio and digital video		
3	<ul> <li>Binary Arithmetic- binary addition, binary subtraction, multiplication and division</li> <li>Logic Gates- The need for derived gates, Half adder, Full adder, Logical operations</li> </ul>	2	
4	<ul> <li>Data Storage- memory-Main Memory, Memory data transfer, MBR, Memory decoders -1x2,2x410x1024, MAR, Address, Data and Control Buses, Load and Store Instructions, Word and Word Length, RAM and ROM, Cache Memory</li> <li>Data Storage- Disk- Memory Hierarchy, Disk basics – Cylinders, Tracks, Surfaces, Sectors, Relationship between logical and physical records, Disk Controller Architecture, Sector format, Formatting Process, Seek Time, Rotational Delay and Transmission time, The relationship between Application program, Operating System, Disk Controller and the actual disk, CDs, DVD</li> <li>VDU and Printers-Human-computer interface, Keyboard, Raster Scanning, Frame Buffer, Basics of Graphics, Black and White/ Color Terminals, Text based terminals, LEDs/LCDs, Inkjet Printers, Laser Printer</li> </ul>	3	
5	<ul> <li>Computer Architecture-CPU Registers, Multiplexers, ALU, Instruction Format, Instruction Decoding, Instruction Execution Cycles</li> <li>Operating System-Concepts of system calls, Multiprogramming, Concepts of Context Switch, Different Services of Operating System, Information Management, Process Management (Process states, Process State Transition, Process Scheduling), Memory Management (Fixed Partition, Variable Partition, Paging, Demand Paging)</li> </ul>	2	
6	Classification of Computers and applications- Characteristics of Computers, What Computers can do, What computers can't do, Classification of Digital Computer Systems, Anatomy of a Digital Computer	1	
7	Introduction to Computer     Usage of computer system in different domains like office, book publication, ticket reservation, banks etc.     Components of PC – Mouse, keyboard, CPU, monitor, printers, scanners, modem, memory, sound cards, pen drives.	1	

8	• Introduction to Operating System( Windows 7) Working with Windows desktop, icons, taskbar, menu bar options, My Documents, My Computer, Control Panel, Recycle bin Concept of drives, folders, files Windows accessories – Notepad, WordPad, paint, clock, calendar, calculator	1
9	• GUI Based Software – MS – Office 2010  MS-Word – Opening menus, toolbars, opening and closing documents, clipboard concept  MS – Excel – Working and manipulating data with excel, formulas, functions, chart and its types  MS – PowerPoint – Working with PowerPoint and presentation ,Changing layout, Graphs , Auto content wizard ,Slide show, Animation effects, Normal, outline, Slide sorter, Reading view.	2
10	• Internet History of Internet, equipments required for Internet connection, browser (Internet Explorer, Mozilla and Firefox, Google Chrome)	1
	Total	16

### **List of Practicals / Activities**

LIST C	st of Practicals / Activities						
Sr. No	Practicals / Activities						
1	Demonstration of above peripheral devices to students						
	Moving from one window to another window						
2	Opening task bar buttons into a window.						
	Arranging icons on the desktop and create shortcuts.						
	Creating folders and files.						
3	<ul> <li>Copy, rename, delete files and folders.</li> </ul>						
	Moving folders and files from one drive to another drive.						
	Create and edit notepad document.						
4	Create and edit WordPad document.						
	Create paint file by using different drawing tools.						
	Creating, editing, saving word document.						
	Entering and formatting text.						
	Paragraph formatting, use bullets and numbering.						
5	• Page formatting – page margins, page size, orientation, page break, headers and						
	footers.						
	Create tables, insert, and delete rows and columns.						
	Printer installation and printing document.						
	Create and print mail merging address for envelop and letters.						
	Create, open and print worksheet with page setup and print options.  The setup of the setup						
	Enter data and format cells.						
6	Select, insert, delete cells, rows and columns.						
	• Insert formulas, functions and named ranges in worksheet.						
	Create chart of different types.						
7	• Create a simple text slide using formatting, Selecting a slide layout. And insert pictures & backgrounds.						
	<ul> <li>Insert auto shapes, clip-arts and form group/un group objects from slides.</li> <li>Apply slide transitions and slide timings and animation effect for slide show</li> </ul>						
8	Perform Internet connection.						
U	• 1 CHOIM INCINCT COMMECTION.						

- Create own e-mail id, send and receive mail with attachment.
- Searching information using search engine (Google, MSN, bing etc.)
- Do Internet chatting and understand the chat toolbar.
- Organize favorite websites in different browsers.

### **Learning Resources:**

#### 1. Books:

Sr. No	Author	Title	Publisher	
1	Achyut Godbole	Demystifying Computer	TMH	
2	Alexis Leon	Introduction to Computers	Vikas Publishing House	
3	Vikas Gupta	Comdex Computer Course Kit (Windows 7 with Office 2010)	Dreamtech Press	
4	Steve Schwartz	Microsoft Office 2010	Pearson	
5	Elaine Marmel	Microsoft Project 2010 (Bible)	Wiley India	
6	Preppernau Cox	Windows 7 Step by Step	PHI	

#### 2. Links:

- 1. http://www.psexam.com
- 2. http://www.gcflearnfree.org/office
- 3. http://www.softwaretrainingtutorials.com/ms-project-2010.php
- 4. http://www.7tutorials.com

### **List of Equipments/Tool:**

### **Hardware Tools-**

- 1. Computer System (Pentium –IV or higher version)
- 2. Printer
- 3. Modem
- 4. Pen Drive

### **Software Tools-**

- 1. Windows- 7 (Operating System)
- 2. MS-Office 2010
- 3. MS-Project 2010
- 4. Internet Explorer/Mozilla/Chrome/Firefox

### **Guidelines for Online Exam:**

- 1. Total duration for online examination is an hour.
- 2. There will be theoretical multiple choice questions.
- 3. There will be certain practical performance based questions.

w.e.f Academic Year 2012-13 'G' Scheme

**Course Name: Civil Engineering Group** 

Course Code: CE/CR/CS/CV

Semester : First

**Subject Title: Basic Workshop Practice (Civil)** 

Subject Code: 17003

#### **Teaching and Examination Scheme:**

Teac	ching Sch	neme	Examination Scheme					
TH	TU	PR	PAPER HRS	TH	PR	OR	TW	TOTAL
		04					50@	50

### Note: Related theory to be taught during practicals

#### **Rationale:**

Civil diploma technician is expected to acquire basic workshop skills and should be able to exhibit them whenever needed during execution of various works. The students are required to identify, operate and control various machines in different shops of workshop. Selection of appropriate tools and different equipments will be useful for performing various jobs in carpentry, welding, fitting, plumbing and sheet metal which are needful for different construction works.

Knowledge of carpentry will be useful in joinery work of doors, windows and other wooden structures. Knowledge of welding will be useful for fabrication of grill work, prefabricated steel staircase, railing etc. Topic on fitting will be useful in steel structural works. Plumbing will be useful for conveying liquid and gas. Knowledge of sheet metal shop will be useful in preparation of rain water sheds.

Thus knowledge of welding, fitting, carpentry, plumbing and sheet metal will enable the diploma technician to execute the construction work properly as and where required.

### **Application**

Use of different Use of different Produce piping Use of different wood working welding / fitting system for Sheet metal processes to processes, to liquid, gas processes to produce articles produce articles like conveyance. produce articles like chair, table, shoe stand, corner Preparation of like metal cane. chaurang etc. To piece by adopting articles like boxes, measuring operate & control & developing safety circular ring, jar, funnel etc. To machine & tools attitude peg chisel etc. operate & control used in these machine & tools processes used in these **Procedure** Selection of proper Logical sequence Logical sequence Welding tools, accessories / of operation in transformer setting. of operation in pipes (G.I./PVC) making sheet making wooden use of flux & fitting for different metal jobs like joints like marking, electrodes, joints used in piping marking, planning, chiseling, adjustment of gas system. Preparing / bending, cutting, assembly, polishing flames, chipping, threading piping shearing, lancing, drilling, tapping, & layout. riveting etc. filing. **Principle** Wood working Principle of arc Sheet metal Principle of principle planning welding, gas working principle. pipe threading, sawing, grooving, welding for Cutting, Bending, Principle of chiseling, process, preparing various Greasing, Shearing, chemical principle to wood joints. Working operation. Principle adhesion principle of drilling working machine of soldering & & other machine & / tapping machine. brazing operation. tools for the above process etc. Concept Concept of sheet Concept of welding Concept of wood Various pipe metal working, working, different drilling & tapping joints, pipe different sheet joints & polishing. cutting parameter threading, metal joints, PVC solvent. operation, riveting & brazing. Fact Hack saw, try square, chisel, mallet, files, V block, vice, hammer, wood working machine,

Hack saw, try square, chisel, mallet, files, V block, vice, hammer, wood working machine, circular cutting machine, welding machine, transformer, welding rod, flux, safety screen, bench vice, files, surface plate, drilling & taping machine. G.I. pipe, PVC pipe, pipe fitting, pipe fitting symbol, adhesive solvent.

### Practicals: Objectives:

#### Skills to be developed:

#### **Intellectual skills**:

- 1. Interpret job drawing.
- 2. Identify proper material, tools, equipments and machines.
- 3. State the meaning of caulking, fullering, threading etc.
- 4. Check the job for confirming desired dimension and shape.

#### **Motor skills:**

- 1. Set tools, work piece and machine for desired operation.
- 2. Operate tools and machines complete job as per job drawing in allotted time.
- 3. Use safety equipments and follow safety procedures during operation.

### 1. CONTENTS:

### **Guidelines for Conduct of Workshop Practicals**

- 1. Assignment given in the practical content shall be performed by the students under the guidance of workshop Superintendent / subject teacher, Various tools, different Process (operations) shall be exhibited to the students before writing the assignment. The teacher shall guide the student for calculating the cost of articles Prepared.
- 2. Term work shall consists of
  - 1. File containing the assignment.
  - 2. Job drawing, working process etc. written in workshop diary.
  - 3. The term work assessment shall be done with following norms.

    Assignments-10 Marks, Workshop diary and job prepared-40 Marks, Total-50 Marks
- 3. Safety precautions should be observed while working in workshop.
- 4. Batch shall be formed depending on volume of work.
- 5. Student shall be guided to calculate the cost of materials and labors required for their job from the drawing.

Shop And Contents	Hours
SHOP: 1 WOOD WORKING SHOP	110415
Contents	
Assignment02+02	
1. Draw sketches of different carpentry tools, wood turning lathe, Label the sketch, write their uses and tools.	
2. List five different types of woods used for carpentry. State their Properties.  Demonstration02+02	
<ol> <li>Observe operation of different carpentry tools and different Wood working processes like sawing, planning, marking, Chiseling, grooving and wood turning.</li> <li>Practice different wood working processes.</li> </ol>	16
Job08	
1. Prepare one simple job involving any one joint like mortise and Tenon, dovetail, bridle, half lap etc.	
2. Prepare one simple job on turning like rolling pin, chisel handle.	
SHOP: 2 WELDING SHOP	
Contents	
Assignment02	
1. Describe in brief the process of ARC welding, gas welding, gas Cutting. State the situation where each is used.	
2. List points for selection of welding rod material, size of welding Rod, different types of flame, sketch of elementary symbolic Representation in welding.	12
3. Safety precautions in welding, safety equipment and it's use in Welding process.	
Demonstration02	
1. Observe operation of ARC welding, gas welding, gas cutting Rebuilding of broken parts with welding.	
Job08	
1. Prepare one simple job involving butt and lap joint.	
SHOP: 3 FITTING SHOP	
Contents	
Assignment02	
1. Draw the sketches of marking/measuring, cutting, holding and Striking tools. Write their purpose and care to be taken.	
2. Write component parts and working principle of drilling Machine and its use.	
3. Prepare list of power tools, tapping dies, raw sketches of the Same and write the use.	12
Demonstration02	
1. Observe different fitting, power tools and drilling machine.	
2. Observe different operations in fitting shop like chipping filing Right angle making, drilling, cutting, tapping.	
Job08	
<ol> <li>Prepare one simple job involving practice of chipping, filing, Drilling, tapping, cutting etc.</li> </ol>	

Shop And Contents	Hours
SHOP: 4 PLUMBING SHOP Contents Assignment	12
TOPIC: 5 SHEET METAL SHOP  Contents  Assignment	12
Total	64

### **Learning Resources:**

### 1. Books:

Sr. No.	Name of Author	Name of Books	Publisher
01	S. K. Hajara Chaudhary	Workshop Technology	Media promoters and publisher, New Delhi
02	B. S. Raghuwanshi	Workshop Technology	Dhanpat rai & Sons, New Delhi
03	R. K. Jain	Production Technology	Khanna Publishers, New Delhi
04	S. G. Deolalilkar	Plumbing ( Design & Practice)	M C Grawhill New Delhi
05	H. S. Bawa	Workshop Practice II Edition	M C Grawhill New Delhi
06		Kent's Mechanical Engineering Hand book	John Wiley and sons New York.

## 2. CBI Packages Developed by NITTTR Bhopal

# 3. Transparencies

# 4. Website

- a) www.copper.org
- b) www.wikipedia.com/plumbing
- c) www.howstuffwork.com

w.e.f Academic Year 2012-13 'G' Scheme

**Course Name: Electrical Engineering / Electrical Power System.** 

Course Code : EE/EP
Semester : First

**Subject Title: Basic Workshop Practice (Electrical)** 

Subject Code: 17004

#### **Teaching and Examination Scheme:**

Teac	ching Sch	ieme	Examination Scheme					
TH	TU	PR	PAPERS HRS.	TH	PR	OR	TW	TOTAL
		04		1			50@	50

**Notes:** Related theory will be taught during practical period.

#### Rationale: -

For a diploma engineer in Electrical Engineering it is essential to know some basic workshop skills. In the world of work students are required to supervisor, maintenance of equipment, where he needs the knowledge of basic workshop skills such as welding, Soldering, Sheet metal working, drilling, tapping etc.

#### **General Objectives:**

#### The Students will be able to: -

- Use the knowledge of sheet metal working & welding for preparing Panels, Switch boxes etc.
- Use various drills for electrical wiring Installation.
- Make Joints for various types of wiring such as casing capping, conduit wiring & mounting of accessories& cabling.

## **Learning Structure:**

# **Application:-**

Making of important spare parts and work processes used for Electrical control panels as well as works can be made available easily in the workshop.

#### Procedure:-

Selection of material, Working processes, Proper tools selection, Properly use of machinery & Equipment's can be easily understood & handled.

# Concept:-

Working principle of welding transformer, electrical spot welding transformer, Machinery, Equipment's Handling techniques.

## Facts:-

Various workshop tools like cutting, drilling, crimping, hammering, pressing, etc. Various machinery & equipment's like Electric welding, spot welding, Gas welding, motor operated cutting, drilling machinery etc.

#### **Practicals:**

Name of The Topic and Contents	Hours
01. Demonstration of Power Tools & Practice of Utility Items.	
<ul> <li>Advanced power tools e.g. Pneumatic Spanner, Lifting.</li> </ul>	
Tools for cutting & drilling [Manually operating tools & table mounted]	0.4
motor operated].	04
Electrical wiring tools & accessories e. g Portable drilling ,Hammering,	
Crimping etc.	
<b>02.</b> Welding Shop. Introduction & Demonstration to joints of metal and sheet metal pieces, various	
type of welding machines, How to use, current setting, Earthing connections etc.&	
any one composite job involving Butt, Lap joints from the following working	12
pieces of .	12
Window Frame, Table Frame, Supporting Frame. [Electric welding]	
Sheet metal pieces.[Gas & OR Electric spot welding]	
03. Plumbing Shop.	
Demonstration of PVC pipe joints with various PVC fittings & accessories. One job	08
per one group of 05 students.	
04. Sheet Metal Shop.	
Introduction to sheet metal works like Bending, Cutting, Welding etc. & any one composite job from the following list along with guidance of supervisor & concerned teacher.	
[Note- Job shall be prepared of slandered size similar to sealable or marketable	12
article] from list of article given below. One job per one group of 05 students.	12
• Display board,	
• Panel board,	
• Switch box.	
05. Turning Shop.	
The turning job work shall be initially explained with pre designed drawing & following three parts of work should be done on one job per group of five students  1] Introduction& Demonstration with utility practice of various turning activities like, Marking, Measuring, Cutting, Holding, & Striking tools.  8 Hrs  2] Any one job from following list. One job per one group of 05 students.  • Plain & Taper turning.	28
• Threading & Knurling 10 Hrs	
3] Job related to Drilling & Tapping. One job per one group of 05 students. <b>10 Hrs</b>	
Total	64

# Skills to be developed:

## **Intellectual Skills:**

- Selection of material, Tools, & Equipments for the process of Cutting,
   Drilling, Welding, Turning, & Tapping on metal & sheet metal job works
- > Method of welding joints, Fabrication process,
- > Interpretation of Drawing

## **Motor Skills:**

- Marking, Measuring, Holding, Striking, cutting, Drilling, Tapping process.
- > Handling of power tools, Machinery for various processes

## **Learning Resources:**

#### **Books:**

Sr. No.	Name of the Author	Title of the book	Edition	Name of the Publisher
1.	S.K.HazaraChoudhari.	Workshop Technology.		Media promotion & Publication New Delhi.
2.	B.S. Raghuvanshi.	Workshop Technology.		Dhanpatrai& sons New Delhi
3.	R.K. Jain.	Production Technology.		KhannaPublication New Delhi.
4.	H.S.Bawa.	Workshop Technology.		Tata Mc-Graw, Hill Publication New Delhi.

• ISO, IS, BS standards, Data Sheets, IE Rules Handbook, Charts, Models, CDs, Transparencies, Websites, PPTs.

w.e.f Academic Year 2012-13 'G' Scheme

**Course Name: Electronics Engineering Group** 

Course Code: DE/ED/EI/EJ/EN/ET/EV/EX/IC/IE/IS/IU/MU

Semester : First

**Subject Title: Basic Workshop Practice (Electronics Group)** 

Subject Code: 17005

## **Teaching & Examination Scheme:**

Teac	ching Sch	neme	Examination Scheme					
TH	TU	PR	PAPER HRS	TH	PR	OR	TW	TOTAL
	-1	04		-			50@	50

#### **Rationale:**

Electronic diploma technicians are expected to know basic workshop practice like wood working, sheet metal, fitting and soldering. This subject will develop skills in handling various mechanical, electrical and electronics tools.

The students are required to select and use various tools & equipments related to wood working, sheet metal process, soldering and desoldering techniques required in electronic project work.

#### **General Objectives:**

After studying this subject student will be able to:

- 1. Read and interpret the drawing.
- 2. Draw sketch for given job.
- 3. Use specification tables.
- 4. Decide Sequence of procedure.
- 5. Recognize, identify and use of various tools used in soldering.
- 6. Use of soldering technique for efficient repair work.

## Skills to be developed:

## **Intellectual Skills:**

- 1. Ability to read job drawing.
- 2. Ability to identify and select proper material, tools, equipments and machine.
- 3. Ability to select proper parameters (like cutting speed, feed, depth cut use of lubricants) in machine.
- 4. Ability to select proper material, tools and techniques used in soldering.

#### **Motor Skills:**

- 1. Ability to set tools, work piece, and machines for desired operations.
- 2. Ability to complete job as per job drawing in allotted time.
- 3. Ability to use safety equipment and follow safety procedures during operations.
- 4. Ability to prepare and inspect the job for confirming desired dimensions and shape.
- 5. Ability to acquire hands-on experience in soldering.

#### Note:

## 1. Note: The related theoretical contents be taught during practical

- 2. The practical indicated in topic number 1, 2 & 3 will be performed in the general workshop while practical indicated in topic number 4,5 & 6 will be conducted in the electronics laboratory.
- 3. Assessment will be done by workshop dept. and electronics dept. separately for 25 marks each. And average of both will be converted as per teaching scheme.
- 4. Mark sheet will be submitted by Electronics Department.

Sr. No.	Details of Practical Contents
	WOOD WORKING SHOP:
	• Demonstration of different wood working tools / machines, wood working processes,
1	like planning, marking, chiseling, grooving, turning of wood etc.
	One simple job of preparing switch board or any other similar job
	FITTING SHOP:
	• Demonstration of different fitting tools and drilling machines and power tools, different
2.	operations like chipping, filing, drilling, tapping, cutting etc.
	• One simple fitting job involving practice of filing, drilling, tapping, cutting etc. Such as
	Regulator Heat sink, Transistor Heat Sink or any other similar job
	SHEET METAL SHOP:
	• Demonstration of different sheet metal tools / machines., different sheet metal operations
3	like sheet cutting, bending, edging, end curling, lancing, soldering and riveting.
	• One simple job involving sheet metal operations and soldering and riveting. Such as
	Battery Eliminator Box or any other similar job
	IDENTIFICATION OF ELECTRONIC COMPONENTS:
	• Drawing of symbols / conventions of components, devices, electromechanical switches,
	relays, Displays, connectors and cables used in Electronics and Electrical engineering.
4	• Identify electromechanical components; write down the technical specifications using
4	datasheet / Manual.
	• Collect the catalog from market / internet for instruments, tools required for electronic
	workshop and write down the specification, cost and name of the manufacturer with the
	help of catalog. (Catalogs of Multimeter. Power supply, function generator, CRO).
5	ELECTRONIC SOLDERING SHOP:

	Introduction and Demonstration of soldering and desoldering tools like normal					
	soldering gun, temperature controlled soldering gun, soldering metals, soldering flux,					
	soldering pot, Desoldering gun, desoldering pump, desoldering mesh.					
	Demonstration of different soldering techniques like hand soldering, wave soldering					
and dip soldering						
	One simple job involving soldering and desoldering of electronic components					
	HANDS ON SKILLS					
	Assembly of electrical extension board (Extension board used, which is prepared in					
6	carpentry)					
	Heat sink fitting to regulator (heat sink used, which is prepared in Fitting shop )					
	Continuity testing using Multimeter					

# **Learning Resource:**

# **Books:**

Sr. No	Books	Author	Publication	
1.	Troubleshooting Electronic Equipment	R.S.Khandpur	Tata McGraw Hill	
2.	Electronic Components Handbook	Thomas H. Jones	Reston Publishing Company	

**Course Name: Mechanical Engineering / Chemical Engineering** 

Course Code: AE/CH/FE/ME/MH/MI/PG/PT/PS

Semester : First

**Subject Title: Basic Workshop Practice (Mechanical & Chemical Group)** 

Subject Code: 17006

**Teaching & Examination Scheme** 

Teac	hing Scl	neme	Examination Scheme					
TH	TU	PR	PAPER HRS	TH	PR	OR	TW	TOTAL
		04					50@	50

#### **Rationale:**

Diploma Mechanical Engineer is expected to develop basic workshop skills in wood working, Welding, sheet metal and plumbing.

Students are require to identify, select and use different kinds of tools, such as marking, measuring,, cutting, supporting, striking and various holding devices.

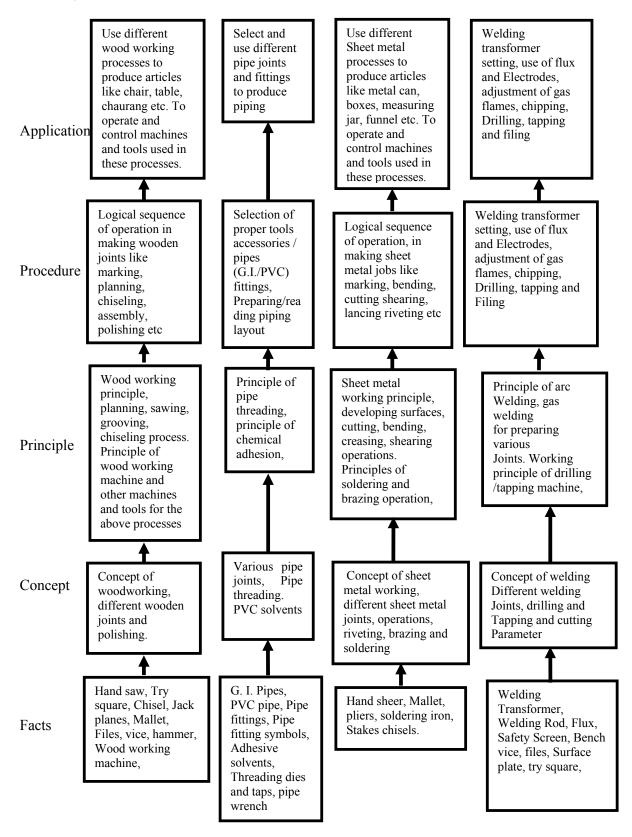
These workshop practices are commonly used in engineering industries. Knowledge of Basic Workshop Practice and Workshop Practice enables students to use in preparing composite jobs.

#### **General Objectives:**

The student will able to

- Know basic workshop processes.
- Read and interpret job drawing, plan various operations and make assembly.
- Identify and select the proper material for the job undertaken.
- Identify, select and use various marking, measuring, holding, striking and cutting tools & equipments.
- Operate, control different machines and equipment in respective shops.
- Inspect the job for specified dimensions
- Produce and inspect the jobs as per specified dimensions.
- Adopt safety practices while working on various machines.

## **Learning Structure:**



#### **Practical:**

Note: The related theoretical contents be taught during practical

Skill to be developed:

#### **Intellectual Skills:**

- 1. Ability to read and interpret job drawing and plan operations
- 2. Ability to identify and select proper material, tools, equipments and machines.
- 3. Ability to select proper operational parameters

## **Psychomotor Skills:**

- 1. Ability to set tools, work piece, and machines for desired operations.
- 2. Ability to complete job as per job drawing in allotted time.
- 3. Ability to use safety equipment and follow safety procedures during operations.
- 4. Ability to inspect the job for confirming desired dimensions and shape.
- 5. Ability to acquire hands-on experience.

#### **List of Practical:**

Sr. No		<b>Topic Objectives</b>	Details of Practical Contents	Hrs.
	A	To appreciate the importance of wood working in engineering works	WOOD WORKING SHOP: Demonstration of different wood working tools and machines.	
01	A	To select the proper wood material for the job undertaken	Demonstration of different wood working processes, like planning, marking, chiseling, grooving, turning of wood etc.	
	A	To identify and use various marking , measuring, cutting, striking and inspection tools used in wood working	One simple job involving any one joint like mortise and tenon, dovetail, bridle, half lap etc for each students	
	A	To appreciate the importance of Welding in engineering works	WELDING SHOP: Demonstration of different welding tools / machines.	
02	<b>A</b>	To select the proper Steel material and proper welding machine for the job undertaken	Demonstration on Arc Welding, Gas Welding, gas cutting and rebuilding of broken parts with welding.	12
	<b>A</b>	To identify and use various marking , measuring, cutting, striking and inspection tools used in Welding	One simple job involving butt and lap joint. For each students	
03	A	To appreciate the importance of Plumbing operations in engineering works	PLUMBING SHOP: Demonstration of different plumbing tools	14

	<b>A</b>	To select the proper grade and type of different pipes required for the job undertaken.	Demonstration of different operations in plumbing, observing different pipe joints and pipe accessories. Different samples of PVC pipes and PVC pipe fittings.	
	<b>&gt;</b>	To indentify and use various marking, measuring, cutting, striking and inspection tools used in Plumbing section	One job on simple pipe joint with nipple coupling for standard pipe. Pipe threading using standard die sets. (For each student) Demonstration of PVC pipe joint with various fittings.	
			Exercise for students on preparing actual pipeline layout for G.I. Pipe or PVC pipe. Preparing actual drawing and bill of material.	
	<b>&gt;</b>	To appreciate the importance of Sheet metal operations in engineering works	SHEET METAL SHOP: Demonstration of different sheet metal tools / machines.	
	<b>&gt;</b>	To select the proper gauge and type of different G.I. sheets required for the job undertaken.	Demonstration of different sheet metal operations like sheet cutting, bending, edging, end curling, lancing, soldering and riveting.	
	>	To indentify and use various marking, measuring, cutting, striking and inspection tools used in Sheet Metal section section	One simple job involving sheet metal operations and soldering and riveting. For each student.	
04		Sheet Wetai Section Section	One composite job from the following: Letter box, Trunk, Grain Container, Water-heater Container, Bucket, Waste Paper Basket, Cooler Tray, Water- draining Channel, etc. (including soldering and riveting)	16
			[Batch size should be selected depending on volume of work. Job allotted should comprise of 4-6 hours of actual working ions.	
			Student shall calculate the cost of material and labor cost required for their job from the drawing.}	

Ass	ignment	s: -		8	h	ou	rs
-----	---------	------	--	---	---	----	----

A journal shall consist of one assignment each on the topics 1 to 4 mentioned above.

Each assignment shall consist of -

- Procedural steps in completing a given job
- Description and drawings of different tools used
- List of safety equipments used and safety rules observed during working

#### Notes:

- 1] The subject teacher should provide necessary theory inputs to students of all shops before their actual practical.
- 2] The instructor shall give demonstration to the students by preparing a specimen job as per the job drawing.
- 3] The workshop diary shall be maintained by each student duly signed by instructor of respective shop
- 4] Workshop Tool Manual at institute level shall be provided to the students
- 5] Out of 50 marks allotted for term work, 40 marks are for actual jobs completed and 10 marks for assignment.

# **Learning Resources:** Books:

Sr. No.	Author	Title	Publisher / Edition			
01	S.K. Hajara Chaudhary	Workshop Technology	Media Promotors and Publishers, New Delhi			
02	B.S. Raghuwanshi	Workshop Technology	Dhanpat Rai and sons, New Delhi			
03	H.S.Bawa	Workshop Practice	Tata McGraw Hill Publishers,New Delhi			
04	Kent's	Mechanical Engineering Hand book-	John Wiley and Sons, New York			
05	P. Kannaiah and K. L. Narayana	Workshop Manual	SCITECH Publications			
06	Electronics Trade & technology Development Corporation.(A Govt. of India undertaking) Akbar Hotel Annex, Chanakyapuri, New Delhi- 110 021					

## CDs, PPTs Etc.:

- ➤ Learning Materials Transparencies and CDs, CBT Packages developed by N.I.T.T.E.R. and other organizations
- Refer website www.npkauto.com for Workshop Tool Manual
- Workshop Manual by P. Kannaiah and K. L. Narayana, SCITECH Publications

w.e.f Academic Year 2012-13 'G' Scheme

**Course Name: Computer Engineering Group** 

Course Code: CD/CM/CO/CW/IF

Semester : First

**Subject Title:** Basic Workshop Practice (Computer)

Subject Code: 17007

#### **Teaching and Examination Scheme:**

Teaching Scheme			Examination Scheme					
TH	TU	PR	PAPER HRS	TH	PR	OR	TW	TOTAL
		04					50@	50

#### **Rationale:**

This subject is essential for creating awareness of computers for the students. It gives hands on experience of computer operation to the students. It introduces basic components of computers and method and means to connect them to the system.

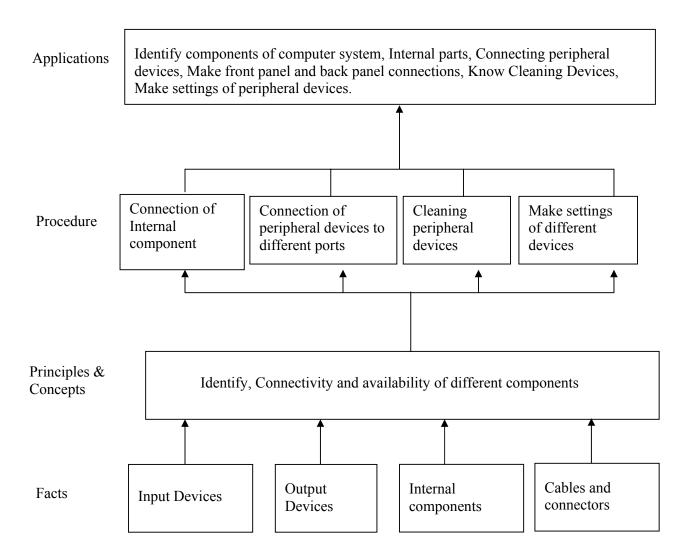
Since the dirt can affect reliability and performance of various components, cleaning of components become one of the essential activity of basic maintenance. This subject demonstrates steps in cleaning and handling various components, handling problems with component connections. This subject gives the basic knowledge required for PC architecture and maintenance.

#### **General Objectives:**

The student will be able to:

- Understand basic components of computers.
- Connect peripheral devices.
- Clean various devices like Keyboard, mouse, printers, motherboard.
- Park and eject the papers over the printer.
- Write Data on the CD.
- Scan documents and images.
- Understand front panel and back panel connections.
- Connection of Pen drives and DVD's

## **Learning Structure**



#### **Related Theoretical Contents**

#### Note: The related theoretical contents be taught during practical

## Topic/Subtopic

## 1. Introduction to Various External Peripheral Devices

- Different types of keyboards
- Different types of Mouse
- Different types of Scanners
- Different types of Modems
- Different types of printers
- CD writers, speakers, CD read /write drive
- Microphones, LCD projectors, Pen drives, DVD drive
- Different types of Monitors

## 2. Introduction to Various Internal Devices

- Different makes of hard disks
- Different types of network Interface cards
- Different types of cables such as data cables, printer cables, network cables, power cables etc.
- Different types of floppy disk
- Motherboard connection
- Graphics Card connection
- Network Interface card connection

#### 3. Physical Connections of different peripheral Devices

- Connection of Mouse to different ports
- Connection of keyboards to different ports
- Connection of Monitors
- Connection of Printers
- Different switch settings of printers
- Printer's self test
- Jumper settings of hard disks
- Attaching FDD, HDD and CD drives
- Attaching Pen Drives and DVDs
- Attaching Scanners

#### **Assignments:**

- 1. Observe all the peripheral devices available in the lab. Describe them in detail.
- 2. Demonstration of system configuration using CMOS setup.
- 3. Study of different ports such as serial, parallel, PS/2, RJ 45, USB ports.
- 4. How to write data on CD, DVD
- 5. Observe different printer settings on different types of printers available in your lab. Write down the function of each switch.
- 6. Demonstration of printer's self test.

- 7. Connection of speakers and microphones.
- 8. Observe and describe different types of cables in your lab.
- 9. Cleaning procedures of Mouse, Keyboard and Motherboard.
- 10. How to connect scanner, scan documents and pictures on the scanner available in your lab. Sample printout be attached
- 11. Making jumper settings on hard disk.
- 12. Different types of cards such as graphics card, LAN card, multimedia cards etc.

# **Learning Resources:**

### **Books:**

Sr. No.	Author	Title	Publisher
01	Mr. David Stone & Alfred Poor	Troubleshooting Your PC	Prentice Hall India
02	David Groth	A+ Complete	BPB Publication
03	Balasubramaniam	Computer Installation and Servicing	Tata McGraw Hill
04	Manuals	Reference Manuals of PC troubleshooting and maintenance	