#### **ISAT Math and ELA**

(Smarter Balanced)

**Achievement Levels** 





# Online Panel for Achievement Levels

- Approximately 100 Idahoans participated in the online panel in mid-October 2014
- Nearly 10,000 from throughout the Smarter Balanced states
  - Included teachers, administrators, parents, business and community leaders
- GOAL: To set a Level 3 (Proficiency) cut score for the content area and grade level



### In-Person Panel for Achievement Levels

- 20 Idahoan and 500 from throughout the Smarter states met in Dallas in mid-October 2014
  - Included teachers, administrators, parents, business and community leaders
- GOAL: To determine achievement levels (aka cut scores) for Math/ELA across the grade levels
- State Chiefs and Leads voted to approve the Achievement Levels in November 14, 2014
- State Board voted to approve these recommendations December 18, 2014

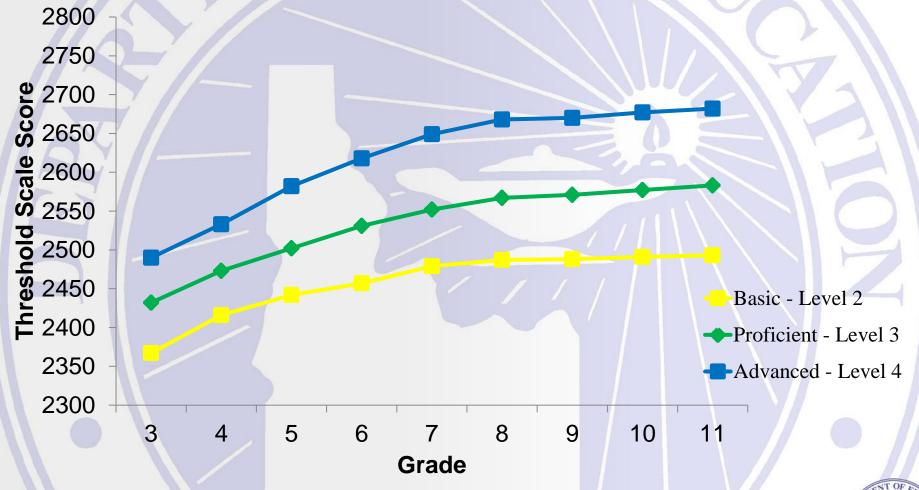
#### **ELA Recommended Cut Scores**

ELA Scale Score Thresholds						
2-//	Below					
	Basic	Basic	Proficient	Advanced		
Grade	(Level 1)	(Level 2)	(Level 3)	(Level 4)		
3	2000	2367	2432	2490		
4		2416	2473	2533		
5		2442	2502	2582		
6		2457	2531	2618		
7		2479	2552	2649		
8		2487	2567	2668		
9		2488	2571	2670		
10		2491	2577	2677		
11		2493	2583	2682		

<sup>\*</sup>Score Range from 2000 - 3000



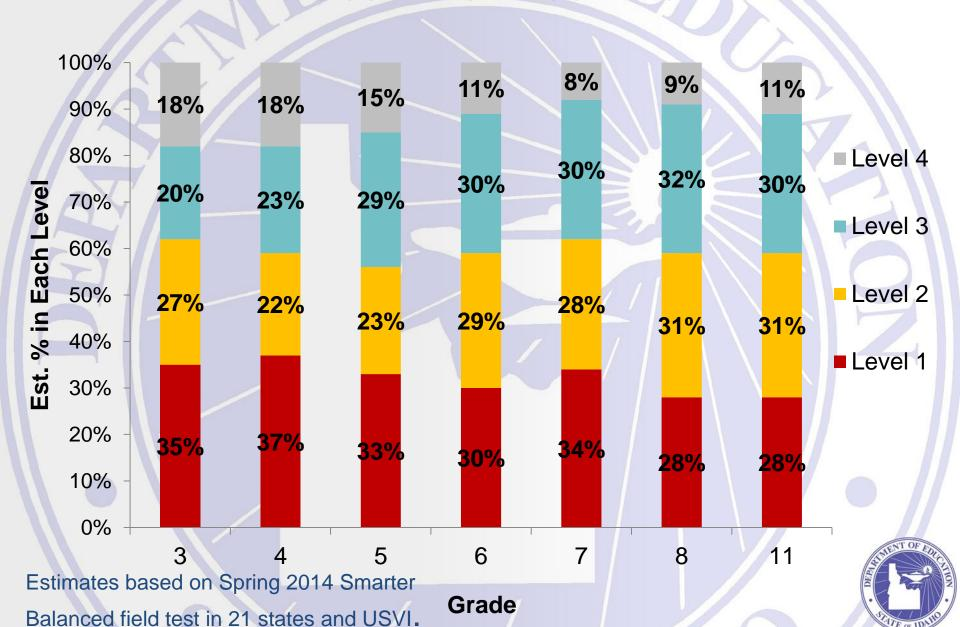
## English Language Arts/Literacy: Threshold Scale Scores



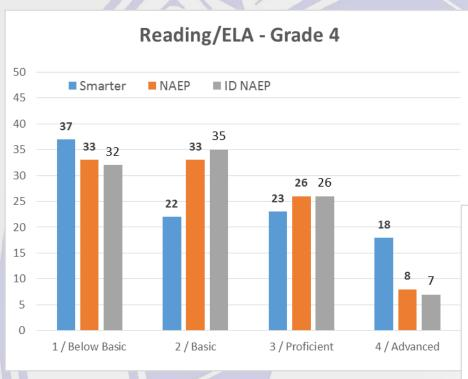
\*Score Range from 2000 - 3000

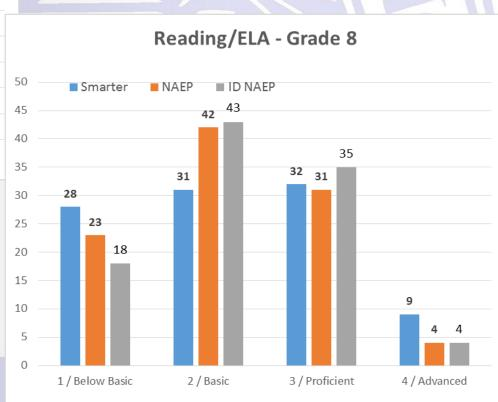


#### What Does This Mean For ELA?

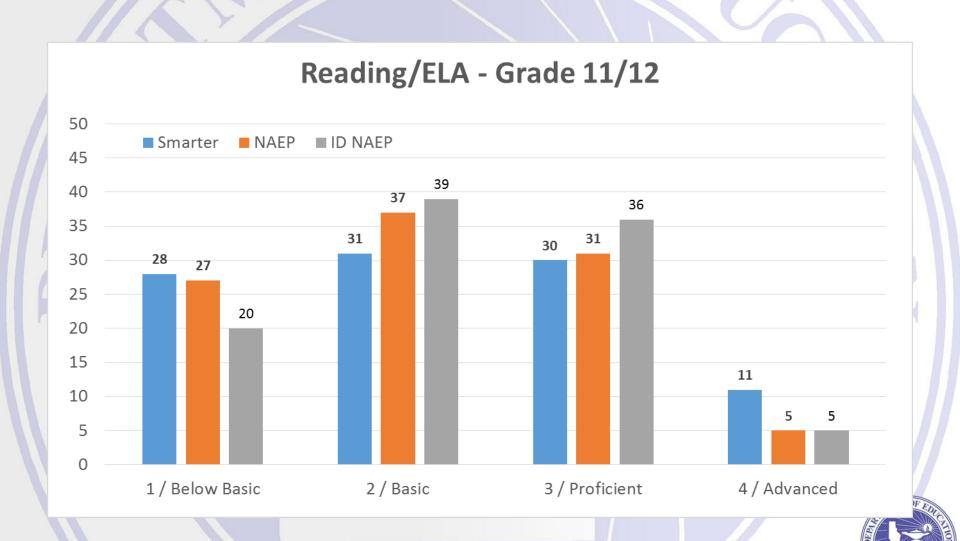


## Comparison of Grade 4 and 8 ELA ISAT by Smarter to NAEP 2013





# Comparison of Grade 11 ELA ISAT by Smarter to Grade 12 NAEP 2013

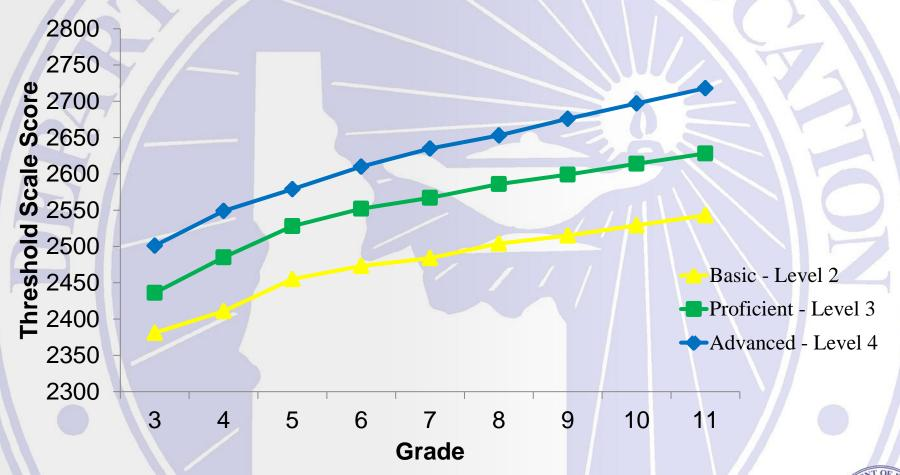


#### Math Recommended Cut Scores

Math Scale Score Thresholds						
	Below					
	Basic	Basic	Proficient	Advanced		
Grade	(Level 1)	(Level 2)	(Level 3)	(Level 4)		
3	2000	2381	2436	2501		
4		2411	2485	2549		
5		2455	2528	2579		
6		2473	2552	2610		
7		2484	2567	2635		
8		2504	2586	2653		
9		2515	2599	2676		
10		2529	2614	2697		
11		2543	2628	2718		

<sup>\*</sup>Score Range from 2000 - 3000

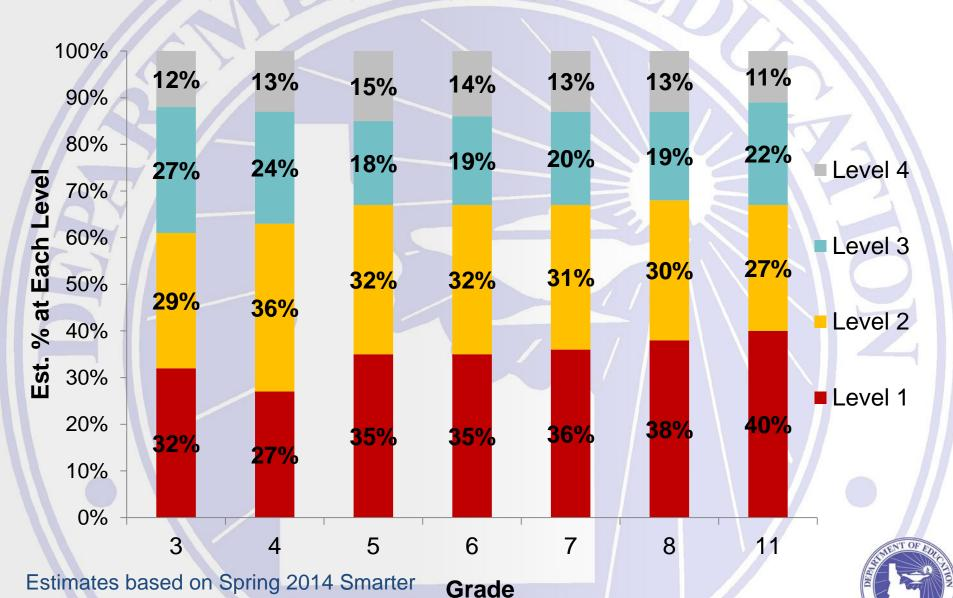
# Mathematics: Threshold Scale Scores



\*Score Range from 2000 - 3000

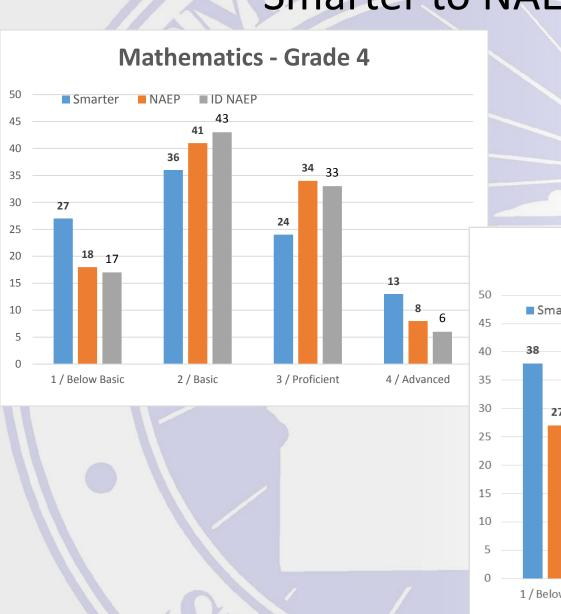


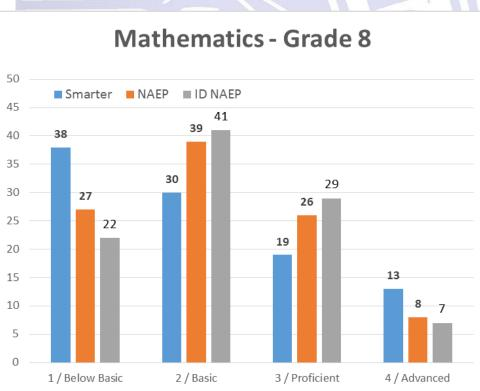
#### What Does This Mean For Math?



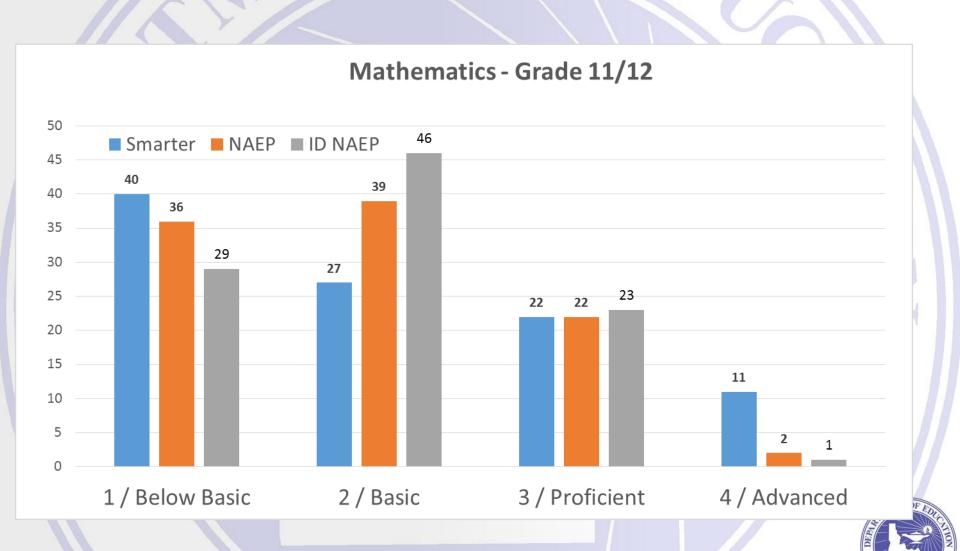
Balanced field test in 21 states and USVI.

# Comparison of Grade 4 and 8 Math ISAT by Smarter to NAEP 2013





### Comparison of Grade 11 ISAT by Smarter to Grade 12 NAEP 2013



#### **Contact Information**

Angela Hemingway
Director of Assessment and Accountability
<a href="mailto:ahemingway@sde.idaho.gov">ahemingway@sde.idaho.gov</a>
208-332-6976

